



# Features ■ ISM 2.4 GHz Operating Frequency ■ Fully Compliant with 2.4 G (IEEE802.15.4/ ZigBee Specifications) ■ Fully Compliant with ZigBee Pro (ZigBee 2007) ■ Wireless Transmission Range up to 700 m (Default) Adjustable RF Transmission Output Power ■ Supports AES-128 Encryption for the Wireless Communication RS-232/RS-485/Ethernet Interface Supported ■ GUI Configuration Software (Windows Version) ■ Source Identification for the non-address Device Data Transmission Supports Modbus RTU/TCP Gateway (Broadcast/Unicast) ■ Supports Broadcast Transmission for the Redundancy Transmission Path Supports Unicast Transmission to Reduce Network Loading Supports Topology Utility for Network Monitoring and Improvement ■ DIN-Rail Mountable CE X

#### **■** Introduction

The ZT-2570 and ZT-2571 series modules are small-sized wireless ZigBee converters based on the IEEE802.15.4 standard that allow RS-232, RS-485 and Ethernet interface to be converted to a personal area ZigBee network. The typical transmission of ICP DAS ZT series ZigBee products is 700 meters (LOS, line of sight), with a transmission frequency range of between 2.405 GHz and 2.48 GHz, separated into 5 MHz sectors, providing 16 channels and 16384 PAN IDs. ZT-2000 series is not only a long distance wireless converter but also can act a ZigBee router to extend the transmission range and improve the quality of wireless signal.

ZT-2000 series products are specification for a suite of high level communication protocols using small, low-power digital radios module, which are fitted the ZigBee 2007 (ZigBee Pro) of ZigBee Alliance. In the ZigBee network, it is only allowed one ZigBee Host and called "ZigBee Coordinator", ZT-2570 series products, are used to initialize and manager the routing. In addition, One ZigBee network are able to manager 255 ZigBee router and responsible for receiving or bypassing data from parent or child node.

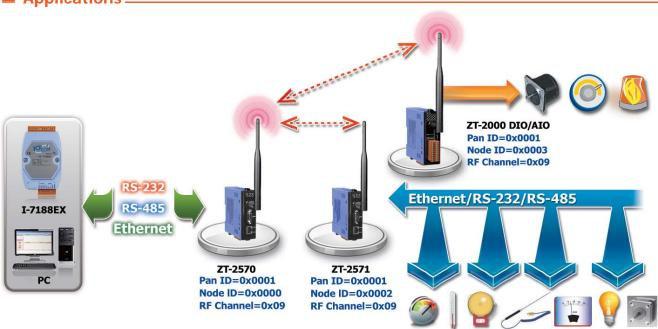
A Windows compatible GUI configuration utility is available. The utility allows users to set different configurations based on the type of application, together with several of required ZigBee variables such as Pan ID. The friendly user interface is also helping user be familiar with ZT-2000 series.

#### **■** Specifications .

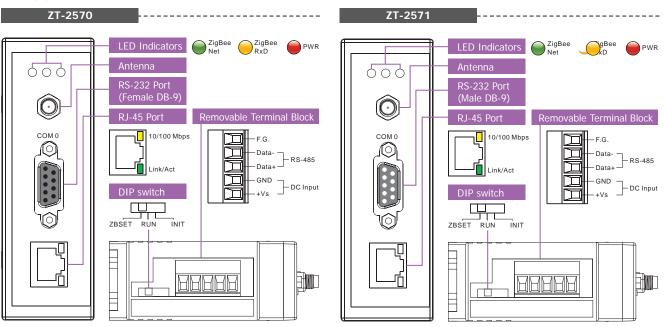
Models		ZT-2570 (ZigBee Coordinator)	ZT-2571 (ZigBee Router)
Hardware			
CPU		80186, 80 MHz or compatible	
Temporary Buffer Size		2300 Bytes	
LED Indicators	ZigBee Net	Green	
	ZigBee RxD	Yellow	
	Power	Red	
Communication	n Interface (COI	MO)	
DC 000		RS-232 (TxD, RxD and GND);	
RS-232		D-Sub 9 Female, Non-isolated	D-Sub 9 Male, Non-isolated
RS-485		RS-485 (DATA+, DATA-; internal ASIC self-tuner); Non-isolated	
Baud Rate		1200 ~ 115200 bps	
Data Bit		7, 8	
Parity Check		Even, Odd, None	
Stop Bit		1, 2	
Communication	n Interface (Eth	ernet)	
Ethernet		10/100 Base-TX (Auto-negotiating, auto_MDI/MDI-X, LED indicators)	
Power			
Protection		Power Reverse Polarity Protection	
EMS Protection		ESD, Surge, EFT	
Required Supply Voltage		+10 VDC ~ +30 VDC	
Power Consumption		2.5 W (Max.)	
Mechanical			
Casing		Plastic	
Flammability		Fire Retardant Materials (UL94-V0 Level)	
Dimensions (L x W x H)		87 mm x 33 mm x 110 mm	
Installation		DIN-Rail	

Models	ZT-2570 (ZigBee Coordinator)	ZT-2571 (ZigBee Router)		
Environment				
Operating Temperature	-25 ~ +75°C			
Storage Temperature	-40 ~ +80°C			
Relative Humidity	5 ~ 95% RH, Non-condensing			
Wireless				
RF Channel	16			
RF Transmit Power	11 dBm			
Antenna	2.4 GHz - 5 dBi Omni-directional Antenna			
Transmit Range (LOS)	700 m (Typical)			
Max. Slaves Supported	255			
EMI Certification	CE/FCC, FCC ID			

### Applications -

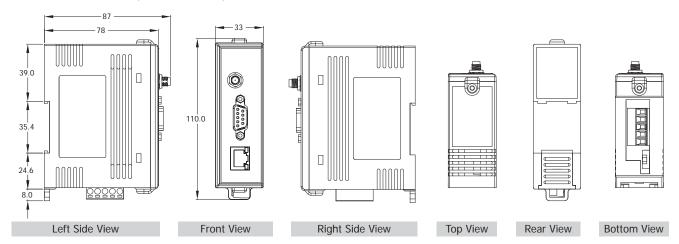


### Appearance





## **■** Dimensions (Units: mm) \_\_\_\_\_



## Ordering Information \_\_\_\_\_\_

ZT-2570 CR	Ethernet/RS-485/RS-232 to ZigBee Converter (Host, ZigBee Coordinator) (RoHS)
ZT-2571 CR	Ethernet/RS-485/RS-232 to ZigBee Converter (Slave, ZigBee Router) (RoHS)

### Accessories \_\_\_\_\_

ZT-2550 CR	RS-485/RS-232 to ZigBee Converter (Host, ZigBee Coordinator) (RoHS)
ZT-2551 CR	RS-485/RS-232 to ZigBee Converter (Slave, ZigBee Router) (RoHS)
ZT-2510 CR	ZigBee Repeater (Slave, ZigBee Router) (RoHS)
ZT-2000 DIO series	Wireless digital input and digital output ZigBee I/O device
ZT-2000 AIO series	Wireless differential analog input and analog output ZigBee I/O device
Power Supply	12 V/24 V Power Supply
External Antenna	2.4 GHz External Antenna, RP SMA Male (Plug)
Extension Cable	3S00×-1, RG58A/U x Meter Long RP-SMA male to RP-SMA Female