

# **MSM-6226G**

20-Port 10/100/1000 Base-T + 4 Combo 100/1000 TP/SFP Port + 2 SFP Port L2 Managed Switch





#### Features **>>>**

- IEEE 802.3ab 1000BASE-T Gigabit Ethernet
- L2+ features provide better manageability, security, QoS, and performance
- IPv6 and s-Flow supports
- Supports IGMPv3 snooping and IGMP Proxy
- IEEE 802.3z Gigabit Ethernet
- Dual speed SFPs for FE or GbE fiber uplink
- 802.3az Energy Efficient Ethernet standard
- Port Mirroring helps supervisor monitoring network

# - d- Introduction

MSM-6226G is a L2 Managed Switch that meets all IEEE 802.3ab/u/x/z Gigabit, Gigabit Ethernet and Ethernet specifications. It provides 20 gigabit Ethernet ports (10/100/1000 Mbps TP), 4 combo TP/SFP ports and 2 SFP ports.

The switch can be managed through RS-232 serial port via direct connection, or through Ethernet port using Telnet or Web-Based management unit, associated with SNMP agent. With the SNMP agent, the network administrator can logon the switch to monitor, configure and control each port activity in a friendly way. The overall network management is enhanced and the network efficiency is also improved to accommodate high bandwidth applications. In addition, the switch features comprehensive and useful function such as DHCP Option 82, QoS (Quality of Service), Spanning Tree, VLAN, Port Trunking, Bandwidth Control, Port Security, SNMP/RMON and IGMPv3 Snooping capability via the intelligent software. It is suitable for both Metro-LAN and office application.

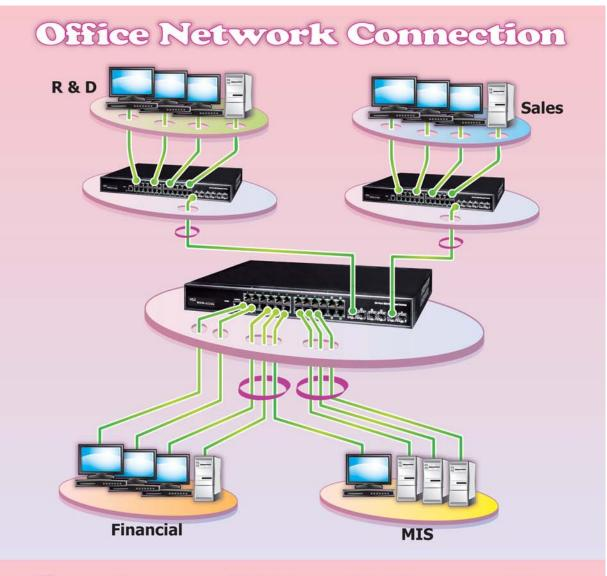
The switch also supports the power saving to reduce the power consumption with Power Management technique. It could efficiently saving the switch power by auto detect the client idle and cable length.

# - *Specifications*

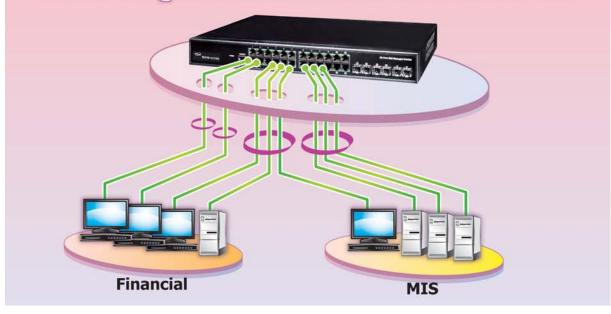
Technology		
Port Mirroring helps supervisor monitoring network		
Standards	IEEE 802.1Q tag-based VLAN for performance	
	IEEE 802.1X Access Control improve network security	
	IEEE 802.1D Compatible, IEEE802.1w Rapid Spanning Tree & IEEE802.1s Multiple Spanning Tree	
	IEEE 802.3ab 1000BASE-T Gigabit Ethernet (twisted-pair copper)	
	IEEE 802.3z Gigabit Ethernet (fiber) ANSI/IEEE 802.3	
	Unknown Unicast/Broadcast/Multicast storm control	
	IP-MAC-Port binding for LAN security	
	QCL Based on Application traffic for QoS and rate limitation management	
	Supports IGMPv3 snooping and IGMP Proxy	
	Supports DHCP snooping (DHCP option 82)	
	ACL Based on Ethernet Type/ARP/IPv4 for packets permit or deny, rate limitation and port copy	
	Supports "power saving" for Green Ethernet requirement	
	Supports LLDP (Link Layer Discovery Protocol) provides a standards-based method for enabling switches to advertise themselves.	
MAC Addresses	8 K	
Processing Type	Store & forward	
Memory Bandwidth	52 Gbps	
Frame Buffer Memory	4 Mbits	
Protocol	VLAN, QoS, Port Trunk, SMTP, TELNET, SNMP, IGMP, IEEE802.1X, LLDP	
Interface		
RJ-45 Ports	20-port 10/100/1000 Base-TX auto negotiation speed, F/H duplex mode, and auto MDI/MDI-X connection	
UTP/SFP Combo	4-port combo 100/1000 BAST-T/SFP slots	
SFP	2-port 100/1000 Mbps SFP Fiber Module slots	
LED Indicators	POWER, TP Port LED	
Ethernet Isolation	2 K Vpc Isolation	
Serial Port	RS-232 (TxD, RxD and GND); Non-isolated	
Frame Ground for EMS Protection	EMS Requirements: IEC-61000-4-2, IEC-61000-4-3, IEC-61000-4-4, IEC-61000-4-5, IEC-61000-4-6, IEC-61000-4-8, IEC-61000-4-11	
Power		
Input Voltage Range	+100 Vac ~ +240 Vac	
Power Consumption	16 W	
Frame Ground for EMS Protection	Yes	
Mechanical		
Casing	Metal	
Environmental Rating	IP20	
Dimensions (W x L x H)	442 mm x 170 mm x 44 mm	
Installation	Wall mounting, 19" rackmountable, brackets included	
Environmental		
Operating Temperature	0 °C ~ +50 °C	
Storage Temperature	-20 °C ~ +70 °C	
Ambient Relative Humidity	10% ~ 90% RH, non-condensing	



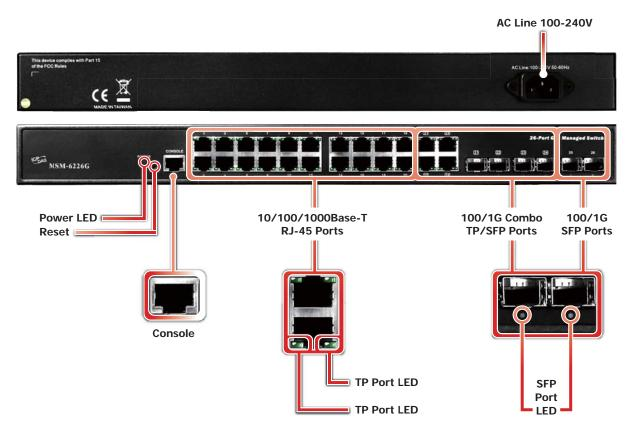




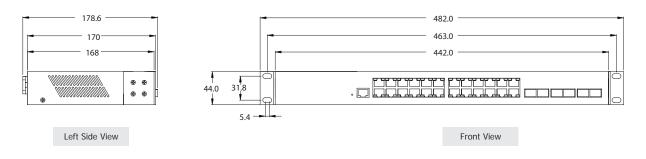
# **Peer-to-peer Network Connection**







- *C*- *Dimensions* (Units: mm)



# - *Ordering Information*

MSM-6226G CR	20-port 10/100/1000Base-T + 4 TP/(100/1G) SFP Combo + 2 (100/1G) SFP L2 Plus Managed Switch
	(9-Pin Female D-sub & RJ-45 cable, and Power Cord)

# - *Accessories*

	SFP-1G85M-SX	Multi-mode 850 nm, 0.5 km SFP module
	SFP-1G13M-SX2	Multi-mode 1310 nm, 2 km SFP module
	SFP-1G13S-LX	Single-mode 1310 nm, 10 km SFP module
	SFP-1G13S-LX20	Single-mode 1310 nm, 20 km SFP module
	SFP-1G13S-LHX	Single-mode 1310 nm, 40 km SFP module
	SFP-1G15S-XD	Single-mode 1550 nm, 60 km SFP module